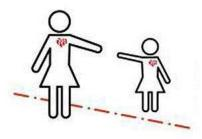


#### **Disclosure Statement**

- Faculty: Candace Kugel, FNP, CNM and Megan Danielson, CNM
- Disclosure: We have no real or perceived vested interests that relate to this presentation nor do we have any relationships with pharmaceutical companies, biomedical device manufacturers, and/or other corporations whose products or services are related to pertinent therapeutic areas.

## Objectives

- Describe strategies to address clinical core measures that relate to women's health.
- Discuss case studies that assist in understanding how creative collaborations and models of care can improve health outcomes for migrant women.
- Participants will be able to access clinical resources for working with female migrant patients.



Source: Motherhood & Migration mama.imow.org



#### Agenda

- Women's health measures review
  - Cervical cancer screening
  - Early prenatal care
  - Birth weight
- Case illustrations
  - Challenges
  - Improvement
- Resources



### **Cervical Cancer Screening**

**Goal:** Provide cervical cancer screening for adult women aged 24 through 64

2

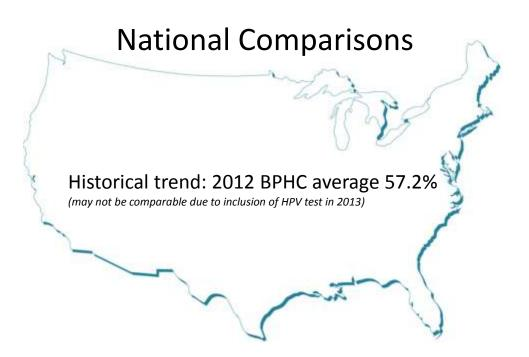
**Evaluate:** Percent of all women aged 24-64 who had at least one medical visit in a health center clinic during 2014 and were first seen before age 65 *(excludes patients with hysterectomy)* 

Pap	TESTS	TOTAL NUMBER OF FEMALE PATIENTS 24-64 YEARS OF AGE (a)	NUMBER CHARTS SAMPLED OR EHR TOTAL (b)	NUMBER OF PATIENTS TESTED ( C )
11	Measure: Female patients aged 24-64 who received one or more Pap tests to screen for cervical cancer			



## **Cervical Cancer Data**

- A copy of the test result (your lab or another lab) or evidence based notation in the patient's chart including provider, test date and result, entered by your provider or clinic staff must be present.
- Not sufficient:
  - A note that "patient was referred" or "patient reported receiving Pap test"
  - Patient refused or failed to return for test
- Look back into 3-5 years of medical records (based on age and tests)






#### **Cervical Cancer Screening Resources**

















#### Tables 6B and 7: Prenatal Services



<u>All</u> health centers will now report on prenatal and perinatal services whether they are provided directly at the health center, by formal referral to another provider, or both. This will include:

- Age and trimester of entry into care on Table 6B
- Deliveries and infant birth weights on Table 7



Health centers which diagnose a woman's pregnancy but do not directly provide prenatal care must refer for this care. If so they must:

- Track the referral to establish and record the date of her first comprehensive obstetrical visit.
- Track her delivery and record the weight of the infant(s) at birth.

#### **Prenatal Care**

**I** Goal: Timely entry into care

Evaluate: Percent of patients entering prenatal care in first trimester

- Entry into prenatal care begins with a complete prenatal physical exam with a physician or NP/PA/CNM provider.
- Prenatal patients include all patients with ANY prenatal care regardless of whether the baby is delivered by health center provider.

	SECTION B - TRI	MESTER OF ENTRY INTO PRENAT	TAL CARE	
TRIMESTER OF FIRST KNOWN VISIT FOR WOMEN RECEIVING PRENATAL CARE DURING REPORTING YEAR		Women Having First Visit with Health Center ( a )	Women Having First Visit with Another Provider ( b )	
7	First Trimester			
8	SecondTrimester			
9	Third Trimester			

#### Assessing Early Entry into Prenatal Care

- Data Accuracy Checks:
  - Universe:
    - Prenatal medical patients by age must equal prenatal patients by trimester of entry
  - National Comparisons:
    - Historical trend: 2012 BPHC average 70.2%
    - Healthy People 2020 goal: to have 77.6% of females receiving prenatal care in 1st trimester



The New Yorker

# Sofia



#### Early Prenatal Care Resources





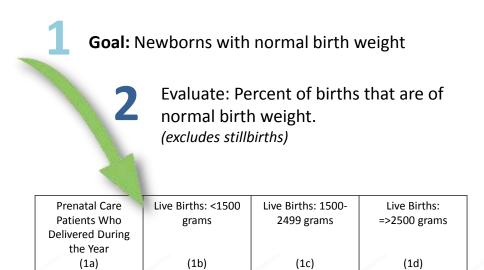








## **Birth Weight**



## Birth Weight Considerations



## Accuracy of Birth Weight Data

- Historical trend: 2012 BPHC average: 7.1% LBW and VLBW combined; other national averages: 8.2% LBW and VLBW combined.
- ✓ Healthy People 2020 goal: 7.8% LBW and VLBW combined.



#### Birth Weight Resources

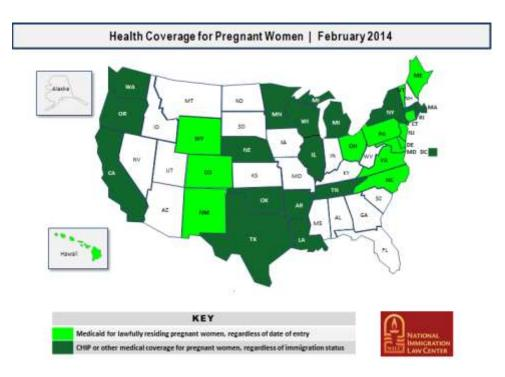














#### Options for Reporting: Total Format (Table 6B)

- Column A: Universe All patients who meet the reporting criteria.
- Column B: Universe or sample of 70 patients
  - Must report universe
    - When universe is less than 70 patients
    - For prenatal care (Table 6B) and delivery outcome (Table 7) measures
- Column C: Measurement Standard Report number of charts whose clinical record indicates that the measurement rules and criteria have been met.

CHILDHOOD IMMUNIZATION		TOTAL NUMBER OF PATIENTS WITH 3 <sup>10</sup> BIRTHDAY DURING MEASUREMENT YEAR (8)	NUMBER CHARTS SAMPLED OR EHR TOTAL ( b )	NUMBER OF PATIENTS IMMUNIZED (C)
10	MEASURE: Children who have received age appropriate vaccines who had their 3 <sup>rd</sup> birthday during measurement year (on or prior to 31 December)	Universe	Sample or Universe	Records meeting the measurement standard



#### **Health Network**



#### Resources

Performance measure information: <u>bphc.hrsa.gov</u>

- Lessons From the Field, state- and practice-level policies to foster high performance in cervical cancer screening in FQHCs www.nashp.org
- Facilitating Early Prenatal Care Entry <u>bphc.hrsa.gov/spotlight/eriefamilvnc/index.html</u>
  Transforming Maternity Care transform.childbirthconnection.org



# **Questions?**

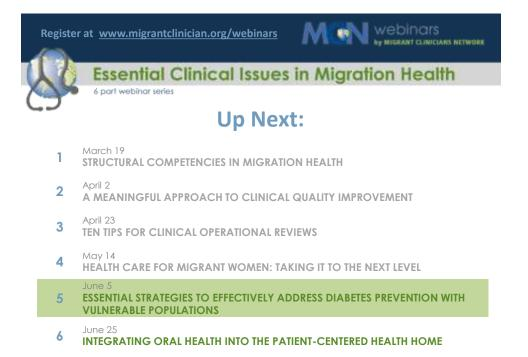
## **Contact Us**



Megan Danielson, CNM, MSN meganwdan@gmail.com



Candace Kugel, FNP, CNM, MS ckugel@migrantclinician.org





Happy National Women's Health Week!